

ISO1050, SN65HVD230, SN65HVD231, SN65HVD232, SN65HVD233 SN65HVD234, SN65HVD235, SN65HVD251, SN65HVD252, SN65HVD253



SN65HVDA542, SN65HVDA1040A, SN65HVDA1050A SN65HVD255, SN65HVD256, SN65HVD257

- Industrial and Factory Automation
- Motion Control
- Transportation
- Sensors
- Backplanes

Introduction to CAN (Controller Area Network)

Whether you are looking for 5V CAN, 3.3V CAN, isolated CAN, automotive CAN or industrial CAN, Texas Instruments provides what you need. TI is committed to solving specialized networking requirements while optimizing

5V CAN transceivers

- "Turbo" CAN
- Programmable slew rate
- EMC and speed optimized
- Low-power modes
- Wake-up via CAN network traffic
- Protection features
- Level shifting and 3.3V compatible
- Small VSON package
- Loopback for autobaud

CAN Applications

Standardized CAN Data Bus/Protocol: ARINC 825, CANaerospace, CAN Kingdom, CANopen, DeviceNet, ISO11783, NMEA2000, SAEJ1939, SAEJ2284, SafetyBUS p CAN physical layers (transceivers) for various applications, microprocessors and power supply systems. Come explore the world of CAN in a wide range of packages and temperatures. These devices are compatible to the ISO11898

3.3V CAN transceivers

- Voltage rail and regulator simplification (no 5V required)
- Power savings vs. 5V
- Programmable slew rate
- Low-power modes
- Protection features
- Loopback for autobaud & diagnostic purposes

CAN standard including the original ISO11898:1993 and the updated transceiver part 2 (ISO11898-2, CAN high-speed medium access unit) and part 5 (ISO11898-5, CAN high-speed medium access unit with low-power mode), depending on the application.

Isolated CAN transceivers

- Isolation up to 5000V_{RMS}
- Failsafe outputs
- 3.3V/5V I/O
- 25-year life at rated working voltage

- Automotive (-Q1 versions)
- Industrial automation
- Building automation
- Process control equipment
- Elevators & lifts
- Backplane communication
- Construction equipment
- Farm equipment

- Transportation
- Factory automation
- Networked sensors & actuators
- Motor & motion control
- Medical
- Telecom
- Robotics
- Low power & battery applications

CAN-Based Buses and Protocols

Various higher level buses and higher level communication protocols have been implemented using or deriving from CAN protocol and physical layer standards. These standards include:

ARNIC825: CAN-based communication standard for airborne systems used by current and future aircraft. Driven by Airbus, Boeing and partners. www.arinc825.com

CANaerospace: Communication protocol on top of CAN designed for aerospace. canaerospace.net

CAN Kingdom: Communication protocol on top of CAN designed as fieldbus.

CANopen (EN 50325-4): CAN-based, higher-layer protocol for embedded control system. www.can-cia.org

DeviceNet: Industrial network system based on CAN. www.odva.org

ISO11898-x: Road vehicles. www.iso.org

ISO11783: Tractors and machinery for agriculture and forestry - serial control and communications data network. www.iso.org

NMEA 2000: National Marine Electronics Association – serial network utilizing CAN. www.nmea.org

SAEJ1939: Recommended practice for a serial control & communications vehicle network. www.sae.org

SAEJ2284: High-speed CAN (HSC) for vehicle applications. www.sae.org

SafetyBUS p: Protocol on top of CAN designed for fieldbus to SIL 3. www.safety-network.de

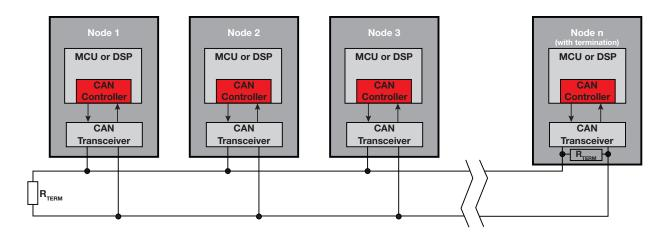
CAN PHY Basics (ISO11898-2 & -5)

High-Speed Medium Access Unit = HS CAN Transceiver with Transmission Rates of up to 1 Mbit/s HS CAN is a Differential Bus (CANH & CANL Lines) with Two States:

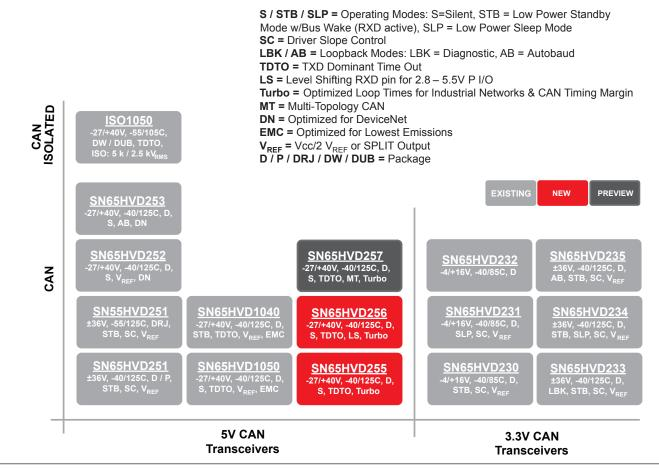
Recessive: Logic H Recessive • Vdiff < = 0.5V Simplified Receiver & Recessive Biasing Diagram CANH and CANL weakly biased to V_{CC}/2 **Dominant:** Logic L CANH • Vdiff = >0.9V RXD • CANH and CANL driven differentially by PHY driver • Dominant overwrites recessive CANL (enables CAN arbitration to work) **Recessive level** bias generation **Dominant** Simplified Driver Diagram **CAN H** V_{cc} diff (D) v 2 **CAN L** diff (R) CANH TXD CANL Time. t Recessive Dominant Recessive Logic H Logic L Logic H

HS CAN Bus Topology

ISO11898 defined CAN as a linear bus topology. The original standard defined the electrical characteristics of a 30node, 40m bus capable of 1mbps. This basic topology is easily modified to support various configurations through the use of tradeoffs in data rate, number of nodes and bus length.



TI CAN Transceiver Portfolio



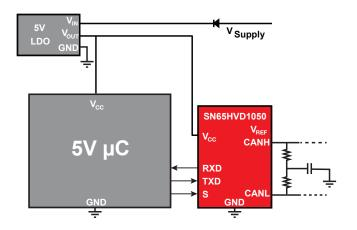
Selection Table

Device	I/O and V _{CC} Levels (V)	Short-Circuit Protection (V)	HBM ESD Protection (kV)	Suppy Current, Typical (mA)	Standby/Sleep Current, Typical (µA)	Features	Pin/Package
SN65HVD230	3.3	-4 to +16	16	10	370	Standby (Low Power)	SOIC-8
SN65HVD231	3.3	-4 to +16	16	10	0.04	Sleep (Ultra Low Power)	SOIC-8
SN65HVD232	3.3	-4 to +16	16	10	N/A	Economical	SOIC-8
SN65HVD233	3.3	-36 to +36	16	6	200	Standby (Low Power), Diagnostic Loop-Back	SOIC-8
SN65HVD234	3.3	-36 to +36	16	6	200/0.05	Standby (Low Power), Sleep (Ultra Low Power)	SOIC-8
SN65HVD235	3.3	-36 to +36	16	6	200	Standby (Low Power), Autobaud Loop-Back	SOIC-8
SN65HVD251	5	-36 to +36	14	14	<275	Standby (Low Power)	SOIC-8, PDIP-8
SN55HVD251	5	-36 to +36	14	14	<275	Small Package, High Tempertaure Range (-55°C to 125°C)	SON-8
SN65HVD1040	5	-27 to +40	12	6	5	Standby (Ultra Low Power with Bus Wake-Up), TXD Dominant Time Out	SOIC-8
SN65HVD1050	5	-27 to +40	8	6	NA	Listen Only Mode, TXD Dominant Time Out	SOIC-8
SN65HVD252	5	-27 to +40	12	13	NA	DeviceNet CAN, with V _{REF}	SOIC-8
SN65HVD253	5	-27 to +40	12	13	NA	DeviceNet CAN, Loopback	SOIC-8
SN65HVD255	5	-27 to +40	12	10	NA	"Turbo" CAN, "Ideal Passive", TXD Dominant Time Out (<10kbps)	SOIC-8
SN65HVD256	3.3/5	-27 to +40	12	10	NA	"Turbo" CAN, "Ideal Passive", TXD Dominant Time Out (<10kbps), V _{RXD} Level Shift	SOIC-8
SN65HVD257	5	-27 to +40	12	10	NA	"Turbo" CAN, "Ideal Passive", TXD Dominant Time Out (<10kbps), RXD Dominant Time Out, Fault output	SOIC-8
IS01050	5	-27 to +40	4	10.3	NA	Isolated CAN (2.5kV_{RMS} and 5KV_{RMS})	SOP-8, SOIC-16

New products are listed in **bold red**. Preview products are listed in **bold blue**.

5V Typical Applications

5V System with 1050 Type Transceiver Normal and Silent Modes

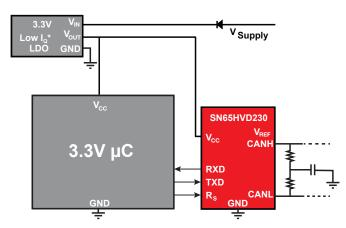


Optimized 5V System with no CAN Wake

- No extra components.
- Lower cost V_{REG} (systems normally powered so no low power mode or low I_Q requirements).
- Silent (receive only) mode for software diagnostics on CAN bus.
- V_{REF} may be left open or connected with bypass cap to GND if unused for driving split termination.

3.3V Typical Applications

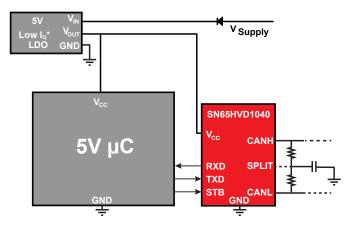
3.3V System with HVD230 3.3V Transceiver Normal and Standby Modes



Optimized 3.3V System Including Low Power CAN Wake

- No extra components.
- Low power Standby Mode (370µA typical) with wake from CAN bus.
- Lower cost V_{REG} used for systems not requiring low power wake up; if low power wake up needed then a low quiescent current (I_Q) V_{REG} is needed to keep system current (power) low.
- V_{REF} may be left open or connected with bypass cap to GND if unused for driving split termination.

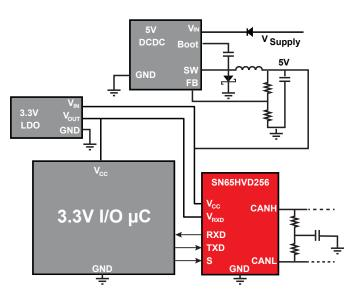
5V System with 1040 Type Transceiver Normal and Low Power Standby (with CAN Wake) Modes



Optimized 5V System with Low Power CAN Wake

- No extra components.
- Low power Standby Mode (5μA typical) with CAN bus initiated wake up request to μP via RXD.
- Low quiescent current (I_Q) V_{REG} needed to keep system current (power) low if wake up from CAN in low power standby mode is used.
- SPLIT may be left open or connected with bypass cap to GND if unused for driving split termination.

3.3V I/O MCU with 5V HVD256 Transceiver Normal and Silent Modes



3.3V I/O MCU with 5V CAN PHY


- I/O level shifter allows 5V CAN bus with direct interfacing to 3.3V μP
- Can be used with various power supply rail and I/O voltage level schemes.
- Silent (receive only) mode for software diagnostics on CAN bus.



CAN EVM: SN65HVD255D Evaluation Module



Isolated CAN EVM: ISO1050 Evaluation Module





Engage in the Industrial Interface Support Forum Ask questions, share knowledge, explore ideas and help solve problems with fellow engineers e2e.ti.com

TI Worldwide Technical Support

Internet

TI Semiconductor Product Information Center Home Page

support.ti.com **TI E2E™ Community Home Page** e2e.ti.com

Product Information Centers

Americas Brazil	Phone Phone	+1(972) 644-5580 0800-891-2616		
Mexico	Phone	0800-670-7544		
Fax Internet	· · ·	927-6377 i.com/sc/pic/americas.htm		

Europe, Middle East, and Africa

Phone	
-------	--

European Free Call	00800-ASK-TEXAS (00800 275 83927)		
International	+49 (0) 8161 80 2121		
Russian Support	+7 (4) 95 98 10 701		

Note: The European Free Call (Toll Free) number is not active in all countries. If you have technical difficulty calling the free call number, please use the international number above.

Fax +49 Internet ww Direct Email ask

+49 (0) 8161 80 2045 www.ti.com/asktexas asktexas@ti.com

Japan

Phone Domestic 0120-92-3326 Fax International +81-3-3344-5317 Domestic 0120-81-0036 Internet International support.ti.com/sc/pic/japan.htm Domestic www.tij.co.jp/pic

Asia

E

h

Phone				
Internationa	al	+91-80-41381665		
Domestic		Toll-Free Number		
Note: T	oll-free num	bers do not support		
mobile a	mobile and IP phones.			
Australi	a	1-800-999-084		
China		800-820-8682 800-96-5941 1-800-425-7888 001-803-8861-1006 080-551-2804		
Hong Ko	ong			
India				
Indones	ia			
Korea				
Malaysi	а	1-800-80-3973		
New Ze	aland	0800-446-934		
Philippir	ies	1-800-765-7404		
Singapo	ore	800-886-1028		
Taiwan		0800-006800		
Thailand	t	001-800-886-0010		
-ax		+8621-23073686		
Email tiasia@ti		com or ti-china@ti.com		
nternet	support.ti.	com/sc/pic/asia.htm		
		D011012		

Important Notice: The products and services of Texas Instruments Incorporated and its subsidiaries described herein are sold subject to TI's standard terms and conditions of sale. Customers are advised to obtain the most current and complete information about TI products and services before placing orders. TI assumes no liability for applications assistance, customer's applications or products designs, software performance, or infringement of patents. The publication of information regarding any other company's products or services does not constitute TI's approval, waranty or endorsement thereof.

The platform bar and E2E are trademarks of Texas Instruments. All other trademarks are the property of their respective owners.

© 2012 Texas Instruments Incorporated Printed in U.S.A

IMPORTANT NOTICE

Texas Instruments Incorporated and its subsidiaries (TI) reserve the right to make corrections, modifications, enhancements, improvements, and other changes to its products and services at any time and to discontinue any product or service without notice. Customers should obtain the latest relevant information before placing orders and should verify that such information is current and complete. All products are sold subject to TI's terms and conditions of sale supplied at the time of order acknowledgment.

TI warrants performance of its hardware products to the specifications applicable at the time of sale in accordance with TI's standard warranty. Testing and other quality control techniques are used to the extent TI deems necessary to support this warranty. Except where mandated by government requirements, testing of all parameters of each product is not necessarily performed.

TI assumes no liability for applications assistance or customer product design. Customers are responsible for their products and applications using TI components. To minimize the risks associated with customer products and applications, customers should provide adequate design and operating safeguards.

TI does not warrant or represent that any license, either express or implied, is granted under any TI patent right, copyright, mask work right, or other TI intellectual property right relating to any combination, machine, or process in which TI products or services are used. Information published by TI regarding third-party products or services does not constitute a license from TI to use such products or services or a warranty or endorsement thereof. Use of such information may require a license from a third party under the patents or other intellectual property of the third party, or a license from TI under the patents or other intellectual property of TI.

Reproduction of TI information in TI data books or data sheets is permissible only if reproduction is without alteration and is accompanied by all associated warranties, conditions, limitations, and notices. Reproduction of this information with alteration is an unfair and deceptive business practice. TI is not responsible or liable for such altered documentation. Information of third parties may be subject to additional restrictions.

Resale of TI products or services with statements different from or beyond the parameters stated by TI for that product or service voids all express and any implied warranties for the associated TI product or service and is an unfair and deceptive business practice. TI is not responsible or liable for any such statements.

TI products are not authorized for use in safety-critical applications (such as life support) where a failure of the TI product would reasonably be expected to cause severe personal injury or death, unless officers of the parties have executed an agreement specifically governing such use. Buyers represent that they have all necessary expertise in the safety and regulatory ramifications of their applications, and acknowledge and agree that they are solely responsible for all legal, regulatory and safety-related requirements concerning their products and any use of TI products in such safety-critical applications, notwithstanding any applications-related information or support that may be provided by TI. Further, Buyers must fully indemnify TI and its representatives against any damages arising out of the use of TI products in such safety-critical applications.

TI products are neither designed nor intended for use in military/aerospace applications or environments unless the TI products are specifically designated by TI as military-grade or "enhanced plastic." Only products designated by TI as military-grade meet military specifications. Buyers acknowledge and agree that any such use of TI products which TI has not designated as military-grade is solely at the Buyer's risk, and that they are solely responsible for compliance with all legal and regulatory requirements in connection with such use.

TI products are neither designed nor intended for use in automotive applications or environments unless the specific TI products are designated by TI as compliant with ISO/TS 16949 requirements. Buyers acknowledge and agree that, if they use any non-designated products in automotive applications, TI will not be responsible for any failure to meet such requirements.

Following are URLs where you can obtain information on other Texas Instruments products and application solutions:

Products		Applications	
Audio	www.ti.com/audio	Automotive and Transportation	www.ti.com/automotive
Amplifiers	amplifier.ti.com	Communications and Telecom	www.ti.com/communications
Data Converters	dataconverter.ti.com	Computers and Peripherals	www.ti.com/computers
DLP® Products	www.dlp.com	Consumer Electronics	www.ti.com/consumer-apps
DSP	dsp.ti.com	Energy and Lighting	www.ti.com/energy
Clocks and Timers	www.ti.com/clocks	Industrial	www.ti.com/industrial
Interface	interface.ti.com	Medical	www.ti.com/medical
Logic	logic.ti.com	Security	www.ti.com/security
Power Mgmt	power.ti.com	Space, Avionics and Defense	www.ti.com/space-avionics-defense
Microcontrollers	microcontroller.ti.com	Video and Imaging	www.ti.com/video
RFID	www.ti-rfid.com		
OMAP Mobile Processors	www.ti.com/omap		
Wireless Connectivity	www.ti.com/wirelessconnectivity		
	TI 505 0		

TI E2E Community Home Page

e2e.ti.com

Mailing Address: Texas Instruments, Post Office Box 655303, Dallas, Texas 75265 Copyright © 2012, Texas Instruments Incorporated